High Output Drive. >20-500mA, >500mA. BSI134

An external ±24V power supply is required to directly power the output stage of the amplifier.

Additional Specifications

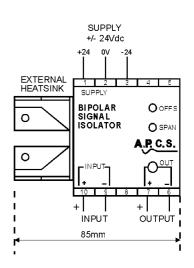
Minimum power supply requirement: Minimum supply current:

.P. C. S.

±24Vdc ±10% required output +100mA

Output Option 02: 50 - 500mA With Side Mounted Heat-sink

All models of the BSI134 with an output drive between 50 and 500mA use a side mounted heat-sink. The module must be mounted in an area with adequate ventilation. The pass transistor mounted on the heat-sink is at an elevated voltage, and its case must not be allowed it to contact any objects. The transistor is insulated from the heat-sink, the heat-sink may be arounded.

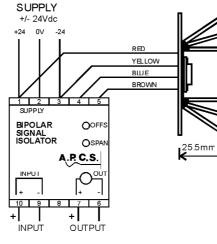


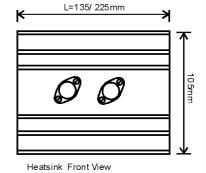
Output Options 03 or 09 With External Heat-sink

All models of the BSI134 with an output above 500mA use a separate heat-sink.

This heat-sink must be mounted in an area with adequate ventilation. The pass transistor mounted on the external heat-sink is at an elevated voltage, and its case must not be allowed it to contact any objects.

The transistor is insulated from the heat-sink, the heat-sink may be grounded.

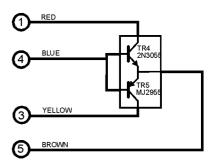




Heat-sink Wiring

For output option :-

- Option 03 500mA 2A a 135mm length heat-sink is used. *
- Option 09 2A 5A a 225mm length heat-sink is used. *



In the interest of development and improvement, APCS reserve the right to amend, without notice, details contained in this publication. APCS will accept no legal liability for any errors, omissions or amendments

NESS Corporation	High Output Drive. >20-500mA, >500mA. BSI134	Tel:	(02) 8825 9295	www.apcs.net.au
APCS division	Drawing: DS13406 Issue: 6 2/11/10	Fax:	(02) 8825 9290	Page: 1